

Data Sheet

OSA 3350

Optical pumping cesium clock with outstanding frequency stability

















Benefits

- Ultra-high stability and 10-year warranty Higher frequency stability and double the lifespan of legacy magnetic cesium atomic clocks
- Unique innovation First commercial ePRC product utilizing optical pumping technology for highly efficient utilization of cesium atoms
- Compact design Compact and robust design, ideal for cloud, core network and enterprise site applications
- Technology leadership From the only company with proven, long-standing expertise in both synchronization and optical solutions
- RoHS-compliant Fully compliant with latest RoHS standards for highest levels of environmental sustainability
- Remote and secure management Featuring SNMPv3 support, fully integrated with Adtran's Ensemble Controller management system for enhanced security

Overview

Increasing precision demands and GNSS vulnerabilities are driving the urgent need for secure, reliable synchronization. Inaccurate timing can cause poor performance or even outages of complete systems. With their high levels of stability and accuracy and outstanding availability, atomic clocks provide the ideal backup for GNSS. Industryfirst OSA 3350 ePRC optical cesium clock devices leverage unique, state-of-the-art optical pumping technology to meet evolving demands across applications from scientific research to critical PNT infrastructure. The OSA 3350 is specifically designed to enhance holdover capabilities for PNT services.

OSA 3350 family redefines the capabilities of ePRTCs, unlocking new possibilities in their respective domains by maintaining up to 100 nanoseconds of precision for 100 days. They provide continuous, accurate timing even in environments without GNSS, and ensure reliable synchronization for critical infrastructure and communication systems around the world. Our OSA 3350 enables the deployment of ePRC solutions, which outperform even the most stringent recommendations. What's more, complementing satellite-based synchronization solutions with ultra-stable atomic clocks ensures the highest levels of availability. Combined with a highly scalable grandmaster, such as our OSA 5430 or 5440 Series, our OSA 3350 enables a market-leading G. 8272.1-compliant solution with improved holdover, resolving GNSS dependency for 4G and 5G networks.



High-level technical specifications

Highest stability and accuracy

- Both short- and long-term stability superior over magnetic cesium
- Outperform ITU-T G.811.1 ePRC specification

Longest lifetime

- Optical cesium improves efficiency in utilizing Cs atoms
- No compromise between lifetime and performance
- Higher performance operation within tight specifications over 10 rather than 5 years

Wide range of interfaces

- Four BITS outputs
- Four IPPS outputs
- Two analog outputs
- One IPPS input

Robust design

- Improving established cesium atomic clock design practices
- Reusing unique cesium tube assembly competence
- Operating critical components outside vacuum tube
- Fully redundant and hotswapable PSUs

Modular design

- Standard 3RU shelf for both ETSI and 19" rack mounting
- Wide range of synchronization input and output interfaces
- Easy integration with grandmaster in ePRC/ePRTC applications

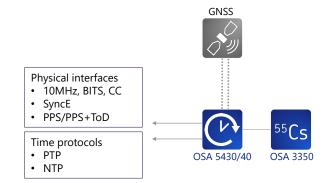
Common management

- Native support for remote and secured management
- Common Ensemble management suite for synchronization and transport networks
- Supporting SNMP v3 for ease of integration into third-party NMS

Applications in your network

ePRC and ePRTC for communication and cloud service providers, power utilities, enterprises and governments

- Highly accurate and stable frequency source as per PRC G811 / ePRC G811.1
- ePRC/ePRTC solutions for communication networks, in combination with satellite-based timing and grandmasters
- Replacement of magnetic cesium clocks for higher accuracy and longer lifetime
- Highly stable back-up to GNSS in cloud data centers and with power utilities
- Cloud service providers, enterprises, governments and defense organizations benefit from highest precision and an extended lifetime





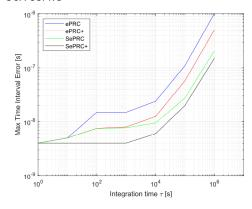
Product specifications

Frequency accuracy and settability

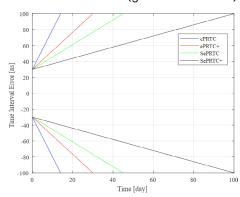
- Frequency accuracy at factory ≤ +/- 5x10⁻¹³
- Frequency reproducibility after power cycle
 \(\frac{1}{2} \) 1x10⁻¹³
- Frequency settability resolution: +/-1x10⁻¹⁵
- Frequency settability range: +/- lx10-9

Stability of frequency outputs outperforming ITU-T

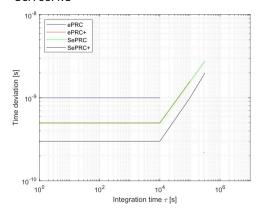
- The OSA 3350 is exceeding the G.811.1 ePRC specification and when combined with OSA ePRTC solution can provide holdover
 - 100nsec over min 30 days (guaranteed) with ePRC+(typical 40 days)
 - 100nsec over min 45 days (guaranteed) with SePRC(typical 55 days)
 - 100nsec over min 100 days (guaranteed) with SePRC+(typical 120 days)
- G.811.1 MTIE ePRC vs OSA ePRC+ vs OSA SePRC vs OSA SePRC+



 G.8272.1 ePRTC holdover vs OSA ePRTC+ OSA SePRTC vs OSA SePRTC+ (guaranteed values)



 G.811.1 TDEV ePRC vs OSA ePRC+ vs OSA SePRC vs OSA SePRC+



• Compliant with parametric holdover standard

Short-term stability (frequency outputs), Standard Allan Deviation

Tau(T)	ePRC+	SePRC	SePRC+
ls	≤5x10 ⁻¹²	≤5x10 ⁻¹²	≤3x10 ⁻¹²
10s	≤3.5x10 ⁻¹²	≤3.5x10 ⁻¹²	≤1.5x10 ⁻¹²
100s	≤8.5x10 ⁻¹³	≤8.5x10 ⁻¹³	≤4.5x10 ⁻¹³
1,000s	≤2.7x10 ⁻¹³	≤2.7x10 ⁻¹³	≤1.5x10 ⁻¹³
10,000s	≤8.5x10 ⁻¹⁴	≤8.5x10 ⁻¹⁴	≤4.5x10 ⁻¹⁴
100,000s	≤2.7x10 ⁻¹⁴	≤2.7x10 ⁻¹⁴	≤1.5x10 ⁻¹⁴
14 days	≤1x10 ⁻¹⁴	≤1x10 ⁻¹⁴	≤8x10 ⁻¹⁵
Floor (guaranteed)	NA	≤1x10 ⁻¹⁴	≤8x10 ⁻¹⁵
Floor (typical)	NA	≤5x10 ⁻¹⁵	≤5x10 ⁻¹⁵

Warm-up time

• 30 minutes @ 25°C (Typical)

Telecom BITS outputs

- Number of BITS outputs: 4
- Signal type: El or Tl
- SSM support
- Connectors
 - 2 x BNC for El and Tl
 - 2 x RJ-48 for El and Tl
- Impedance:
 - 120Ω for RJ-48
 - 75Ω for BNC

Analog frequency outputs

- Number of analog outputs: 2
- Frequency: 5MHz and 10MHz
- Signal format: sine wave
- Connector: BNC
- Load impedance: 50Ω +/- 5%
- Amplitude: >10dBm min, 13dBm typical
- Harmonics: ≤-40dBc
- Non harmonics (spurious) ≤ -70dBc

SBB Phase noise	5 MHz	10MHz output
1Hz	-95 dBc/Hz	-90 dBc/Hz
10Hz	-125 dBc/Hz	-120 dBc/Hz
100Hz	-140 dBc/Hz	-135 dBc/Hz
1.000Hz	-150 dBc/Hz	-145 dBc/Hz
10.000Hz	-150 dBc/Hz	-145 dBc/Hz
100.000Hz	-150 dBc/Hz	-145 dBc/Hz

Digital frequency outputs

- Number of digital frequency outputs: 1
- Signal format: square wave
- Frequency: 2.048MHz, 1.544MHz, 1MHz, 5MHz,10MHz, 25MHz,50MHz,100KHz
- Connector: SMA
- Amplitude: $< 2.5 \text{VPP} @ 50\Omega \text{ load}$

Timing digital outputs IPPS

- Number of IPPS outputs: 4
- Frequency: 1 Hz
- Connector: BNC/F
- Signal format: pulse LVCMOS
- Load impedance: 50Ω
- Amplitude: 2.5 Vpp with 50Ω load
- Jitter ≤lns RMS
- Rising edge ≤5ns (10% to 90%)
- Output shape: pulse
- · Output timing signal significant slope: positive
- Pulse width: 100 µs

Timing synchronization input IPPS

- Number of IPPS input: 1
- Frequency: 1Hz
- Connector: BNC/F
- Signal format: pulse LVCMOS
- Load impedance: 50Ω or $1M\Omega$ (programmable)
- Amplitude: min. 2.5V; max. 5V
- Pulse width: 100ns-100µs
- Input timing signal significant slope: positive or negative (programmable)

Synchronisation of IPPS timing outputs

- Synchronisation range: +/- 500µs
- One shot external sync resolution (sync on 1PPS Input) ≤ ± 10 ns
- Manual phase adjustment of IPPS outputs
- 4 outputs adjustable independently
- Resolution of manual adjustment: 1 ns

Power supply

- Number of power supply modules: 2
- Fully redundant power blocks
- Hot swappable
- Automatic switching
- Option 1
 - AC 110-240V, C15 connector
 - Range 88V up to 264V
 - range 45Hz up to 65Hz
- Option 2
 - DC +24V (range 18V up to 30V)
- Option 3
 - DC-48V (accepted range -36V up to -72V)
- Power consumption steady state @ 25°C ≤50W
- Power consumption at warm-up ≤90W

Environment

- Operating temperature: 10°C +50°C
- Non-operating temperature: -40°C +70°C
- Operating relative humidity: 10% 90% non condensing
- Operating DC magnetic field: 0 Gauss to 2 Gauss any direction
- Random vibration/storage/transportation/drop

Oscilloquartz coreSync™

- IEC 60068-2
- Basis ETSI EN 300019-2 test specification T1.1 environmental class 1.1
- Basis ETSI EN 300019-2 test specification T2.2 environmental class 2.2
- Altitude (storage): 0 -15,000 m
- Safety: IEC 62368-1
- EMC and ESD
 - EN 55032, CISPR 32, 47 CFR, Part 15, Subpart B
 - ICES-003 issue 7
 - EN 55035, CISPR 35
 - CISPR 35:2016
 - EN 61326-1, IEC 61326
 - CE and UL compliant
 - RoHS 10/10
 - Comply with directive 2011/65/EU of the European Parliament and Commission Delegated Directive (EU) 2015/863

Mechanical

- Table top or rack mountable 19"
- Width/with rack ears: 450mm/482.6mm
- Depth: 510mmHeight: 132mmWeight: 20kg

Management features

Status LED

- 3x (ALARM-STATUS-POWER)
- On the front panel (management card)

Alarm relay

- Alarm relay: 3
- Maximum rating: U= 50 VDC, I = 250 mA
- connector: SUB-D 9/F
- On the front panel (management card)

Local management port

- RS-232C
- Connector: SUB-D9/M
- Port Configuration: Baudrate 115200 bps
- Port Configuration: 8 databits, 1 StopBit
- Port Configuration: No Parity, No Handshake
- Management commands: CLI
- Management software: Windows GUI

Remote management port

- Remote management port: Ethernet TCP-IP Connector: RJ45
- Management commands: SNMP v3 (including authentication and encryption)
- Management software: Ensemble Controller, Ensemble Sync Director



